
# A Review of the Indicators of and Barriers to Minnesota Women's Health: 2018-Present Jenna Kacheroski, Sara Benning, Dr. Zobeida Bonilla

# BACKGROUND



The Minnesota (MN) Women's Health Report Card (MN-WHRC) is a product of the Center for Leadership Education in Maternal and Child Public Health at the School of Public Health (SPH) and is a collaboration with the MN Department of Health (MDH). MN-WRHC contents reflect the **health status of women in the state** and **can be used** to inform MN's practice and policies, thus offering the opportunity of improving the near- and long-term health outcomes for women. The report compiles various data sources from national/governmental data sources to provide a comprehensive look into the health of Minnesotan women. No other publication does the same for our state.

The third edition of the MN-WHRC will be published in May 2023, and builds off of 2018 and 2020 MN-WHRCs. The MN-WHRC is published in four languages: English, Spanish, Somali and Hmong, which will be available in the Summer of 2023. It is distributed as a PDF with a website link that offers more detailed information and sources.

This analysis uncovers the changes in MN women's health from 2018 to the present. This is the first time Report Card content has been compared to analyze changes in the health of MN women over time.

## **METHODS**

Every year, MCH students in the SPH's Foundations of MCH Leadership course (PubH 6630) comb through existing data sources to update previous Report Card data. Students are broken up into groups and assigned sections to work on together. Teams search the original data sources (such as state data from MDH and national data from the CDC) to see if any updates have been made in the last year, and update the data accordingly. They link all data sources with the corresponding data points and store the data in an Excel sheet, where they also keep track of their sources, keywords, and suggested updates to both the data and the content. All data across all data points between 2018 and to present have been combined into a new datasheet, where they have been compared and contrasted. Synthesized data and relevant findings are reported here.

## **IMPLICATIONS & FINDINGS**

GREATER RACIAL & **GEOGRAPHIC DIVERSITY** 

## LOCAL & GLOBAL EVENTS IMPACTING HEALTH

Individual and population health has been impacted by **world and local** events, like the COVID-19 Pandemic and growing social unrest, that added stress and barriers to living healthily and which may explain some of the negative movement of some metrics since the 2018 MN-WHRC.

With changing demographics, it is important to understand and be responsive to trends, which will prepare the state for shifts in community and individual needs, and avoid overwhelming current systems. To provide the best care and outcomes for all Minnesotans, it is vital to center these systems on health equity principles that are culturally responsive.

- check-ups and dental visits
- management
- eating and exercise habits

## Programs bringing positive change to MN Women must continue to be supported

- There has been a **decrease** in the use of **alcohol** during pregnancy • The suicide rate has been gradually declining
- **Prescription drug misuse** is on the **decline**
- The **smoking rate** has remained **steady**
- The workforce rate is higher, resulting in fewer uninsured and living in poverty
- Anti-LGBTQ+ related crimes have decreased (-11.1%)

Public health and relevant partners should advocate for widespread telehealth implementation programs, access to devices and widespread broadband internet to remove barriers to receiving essential health care-including for rural residents.



#### • Pandemic fostered lower primary care utilization rates, likely impacting the ability to get mammograms

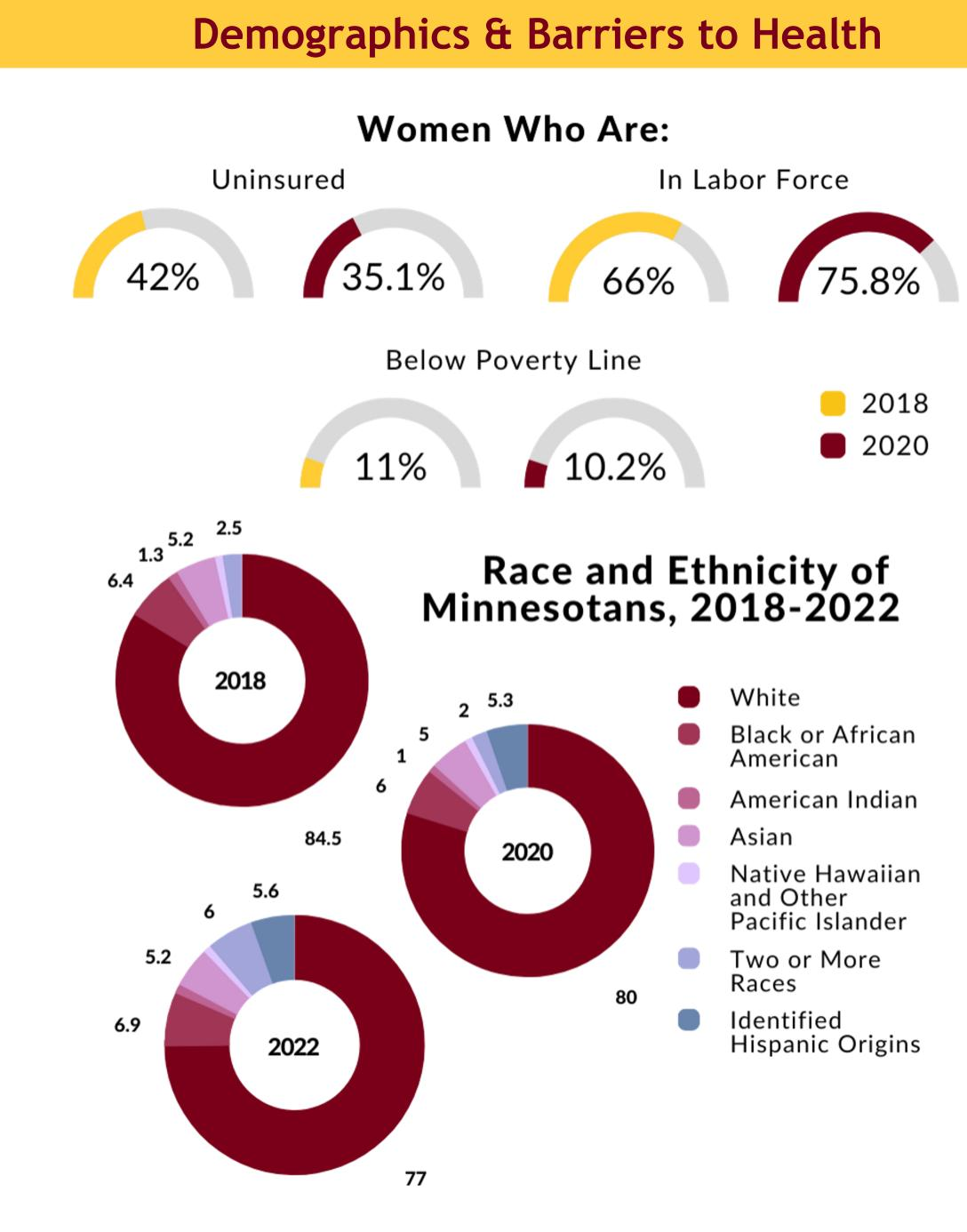
and colon cancer screenings, and receiving routine

• Increases in chronic conditions, perhaps due to the inability to be seen by a provider for treatment and

• Increases in diabetes, gestational diabetes, obesity and high blood pressure, perhaps due to changes in

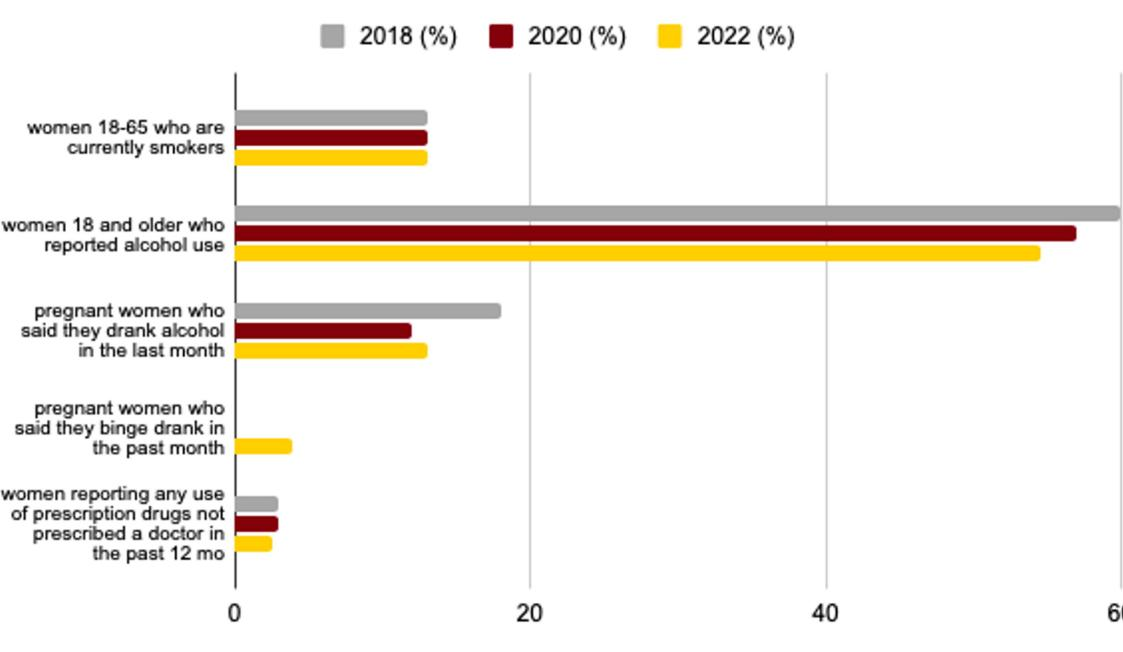
• Large increases (+87.4%) in the amount of bias-related crimes and female homicide rates (+57.6%)

# **KEY FINDINGS**



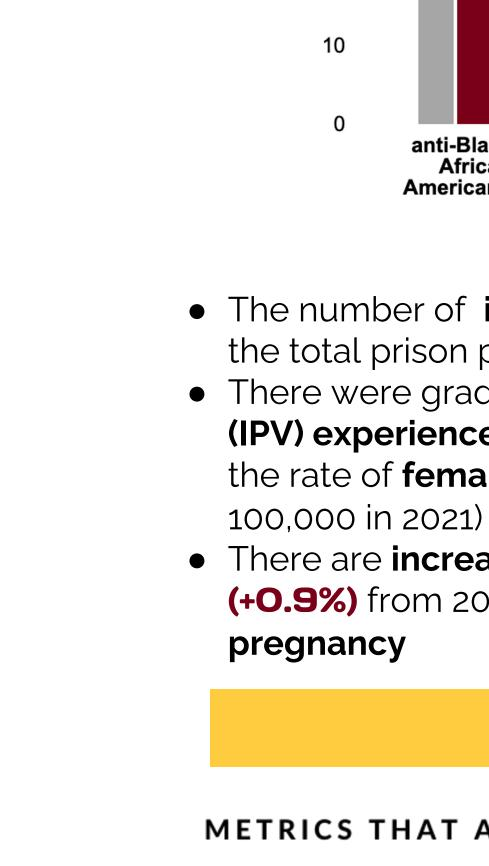
## Mental Health & Substance Use Disorders

## Substance Use in MN Women, 2018-2022

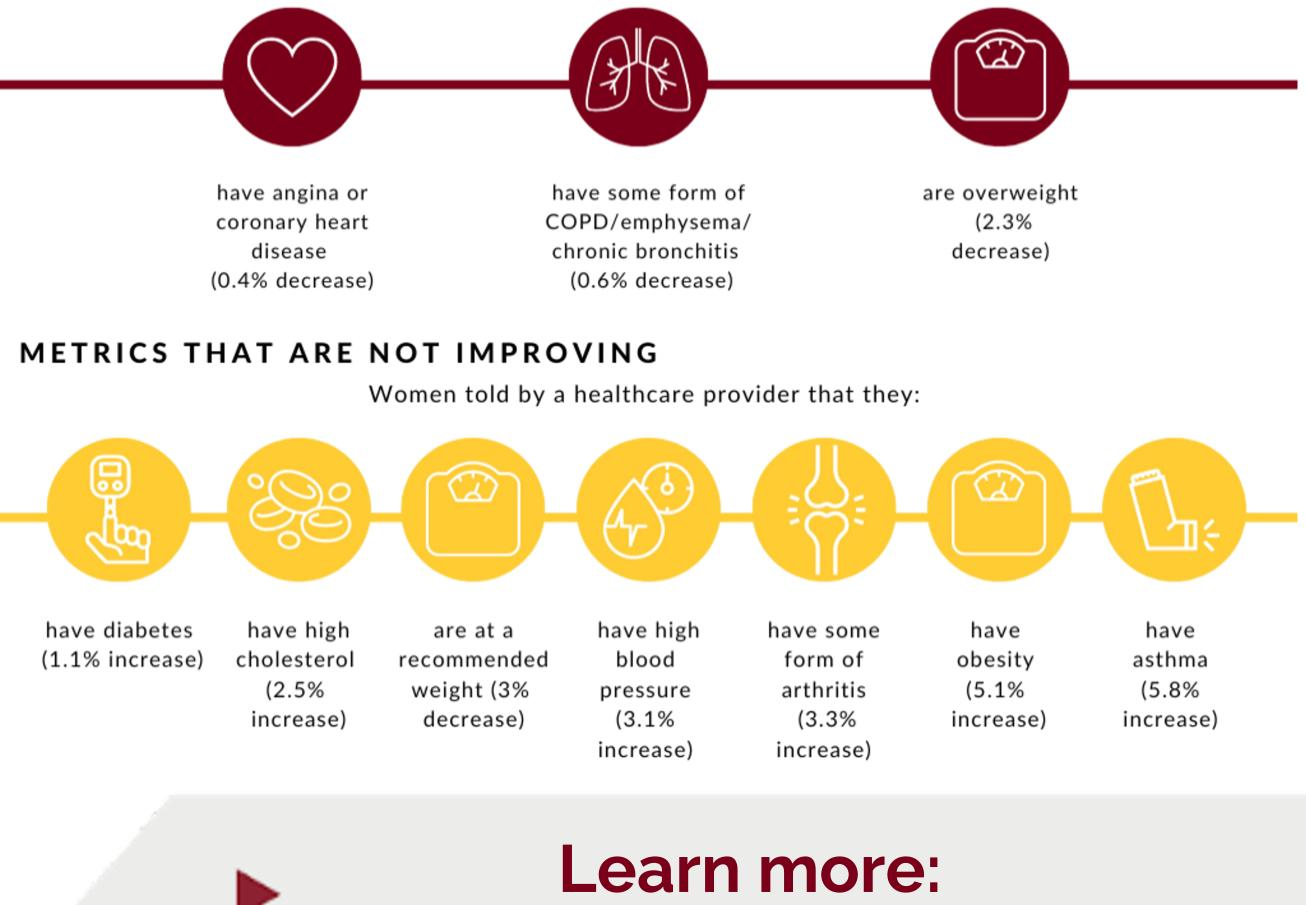


Thank you to the following for their major contributions to past and current MN-WHRCs: MCH MPH students in PubH 6630 courses, MDH's Center for Health Statistics, Child and Family Health Division, and Health Promotion and Chronic Disease Division–and specifically Sierra Hill, Anne Walaszek, Alina Kraynak, Tiffany Pao Yang, and Michelle Chiezah–for their contributions. Thanks to Cassie Mohawk for her assistance with this poster.

The Center for Leadership Education in Maternal and Child Public Health is supported by the Health Resources and Services Administration (HRSA) of the U.S. Department of Health and Human Services (HHS) under grant number T76MC00005-64-00 for Leadership Education in Maternal and Child Public Health in the amount of \$1,750,000.







z.umn.edu/mnwhrc



UNIVERSITY OF MINNESOTA

**CENTER FOR LEADERSHIP EDUCATION IN MATERNAL & CHILD PUBLIC HEALTH** 

### Perinatal & Reproductive Health



The number of **live** births has been gradually decreasing

30

20



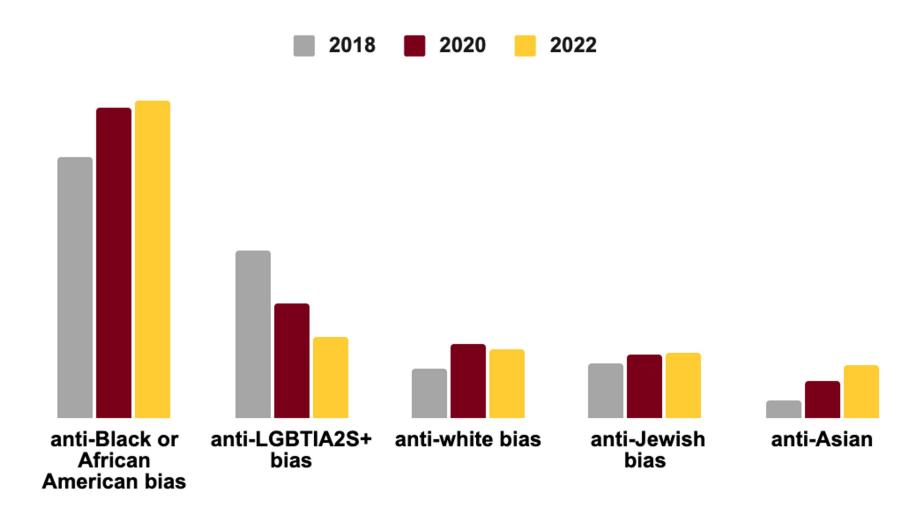
The rate of mothers with **gestational** diabetes has increased by 2.1%



Births from foreignborn mothers are gradually increasing

### **Community & Environmental Health**

### Bias-motivated crimes in MN by bias-type, 2018-2022



Type of Bias (%)

• The number of incarcerated women is declining (6.4% in 2022 vs. 7% of the total prison population)

• There were gradual decreases seen in rates of intimate partner violence (IPV) experienced before pregnancy (2.1% in 2015 vs. 1.4% in 2020) and in the rate of **female suicide** (6 per 100,000 women in 2018 vs. 5.7 per

• There are increases in female homicides (33 vs, 52), a slight increase (+0.9%) from 2015-2020 in IPV experienced in the twelve months prior to

### Chronic Disease

#### METRICS THAT ARE IMPROVING

Women told by a healthcare provider that they: